



### Disclaimer

This document has been prepared by EDP, S.A. (the "Company") solely for use at the presentation to be made on this date and its purpose is merely of informative nature and, as such, it may be amended and supplemented and it should be read as a summary of the matters addressed or contained herein. By attending the meeting where this presentation is made, or by reading the presentation slides, you acknowledge and agree to be bound by the following limitations and restrictions.

This presentation may not be distributed to the press or to any other person in any jurisdiction, and may not be reproduced in any form, in whole or in part for any other purpose without the express and prior consent in writing of the Company.

This presentation and all materials, documents and information used therein or distributed to investors in the context of this presentation do not constitute or form part of and should not be construed as, an offer (public or private) to sell or issue or the solicitation of an offer (public or private) to buy or acquire securities of the Company or any of its affiliates or subsidiaries in any jurisdiction or an inducement to enter into investment activity in any jurisdiction.

Neither this presentation nor any materials, documents and information used therein or distributed to investors in the context of this presentation or any part thereof, nor the fact of its distribution, shall form the basis of, or be relied on in connection with, any contract or commitment or investment decision whatsoever and may not be used in the future in connection with any offer (public or private) in relation to securities issued by the Company. Any decision to invest in any securities of the Company or any of its affiliates or subsidiaries in any offering (public or private) should be made solely on the basis of the information to be contained in the relevant prospectus, key investor information or final offering memorandum provided to the investors and to be published in due course in relation to any such offering and/or public information on the Company or any of its affiliates or subsidiaries available in the market.

Matters discussed in this presentation may constitute forward-looking statements. Forward-looking statements are statements other than in respect of historical facts. The words "believe," "expect," "anticipate," "intends," "estimate," "will," "may", "continue," "should" and similar expressions usually identify forward-looking statements.

Forward-looking statements include statements regarding: objectives, goals, strategies, outlook and growth prospects; future plans, events or performance and potential for future growth; liquidity, capital resources and capital expenditures; economic outlook and industry trends; energy demand and supply; developments of the Company's markets; the impact of legal and regulatory initiatives; and the strength of the Company's competitors. The forward-looking statements in this presentation are based upon various assumptions, many of which are based, in turn, upon further assumptions, including without limitation, management's examination of historical operating trends, data contained in the Company's records and other data available from third parties. Although the Company believes that these assumptions were reasonable when made, these assumptions are inherently subject to significant known and unknown risks, uncertainties, contingencies and other important factors which are difficult or impossible to predict and are beyond its control. Important factors that may lead to significant differences between the actual results and the statements of expectations about future events or results include the company's business strategy, financial strategy, national and international economic conditions, technology, legal and regulatory conditions, public service industry developments, hydrological conditions, cost of raw materials, financial market conditions, uncertainty of the results of future operations, plans, objectives, expectations and intentions, among others. Such risks, uncertainties, contingencies and other important factors could cause the actual results, performance or achievements of the Company or industry results to differ materially from those results expressed or implied in this presentation by such forward-looking statements.

The information, opinions and forward-looking statements contained in this presentation speak only as at the date of this presentation, and are subject to change without notice unless required by applicable law. The Company and its respective directors, representatives, employees and/or advisors do not intend to, and expressly disclaim any duty, undertaking or obligation to, make or disseminate any supplement, amendment, update or revision to any of the information, opinions or forward-looking statements contained in this presentation to reflect any change in events, conditions or circumstances.



# 2024 results outperforming guidance, backed by portfolio diversification: with strong performance in integrated G&S Iberia and electricity networks

### Key financial metrics

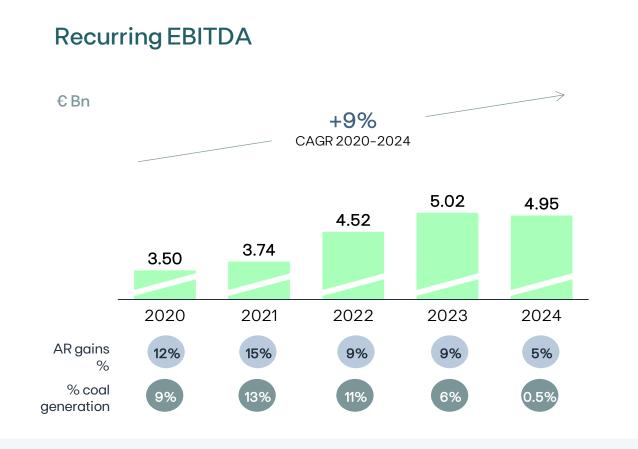
	2024	Latest Guidance	•	2024 vs. 2023 <b>ΔΥοΥ</b>		Strong into
Recurring EBITDA	€5.0 Bn	~5.0Bn		-1%		volatility, ( sourcing, l
Recurring Net Profit	€1.4 Bn	~1.3 Bn		+8%		Electricity EBITDA +7 strong Bro
Net Debt	€15.6 Bn	~€16 Bn	✓	+2%	<b>\</b>	Lower EDI contribution slower ger
FFO/Net Debt	21.5%	21%		+1%	^	Lower mir the acquis free float i

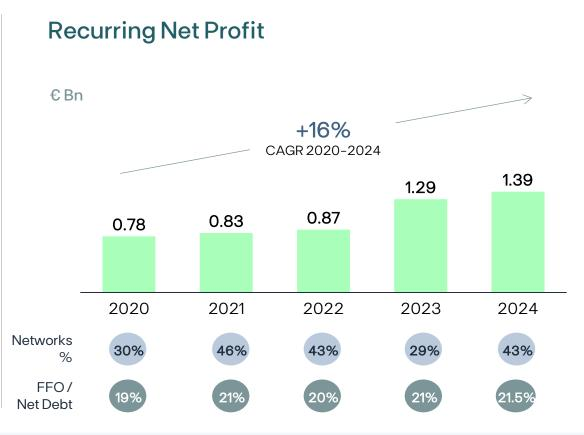
### Highlights

- Strong integrated business in Iberia on higher market volatility, good hedging & gas sourcing, hydro +16% vs. avg.
- Electricity networks, with
  EBITDA +7% YoY supported by
  strong Brazil distribution growth
- Lower EDPR's EBITDA/net profit contribution on lower AR gains, slower generation growth
- Lower minorities YoY following the acquisition of EDP Brasil free float in June 2023

### @edp

### EDP EBITDA and Net Profit with significant growth over the past 5 years





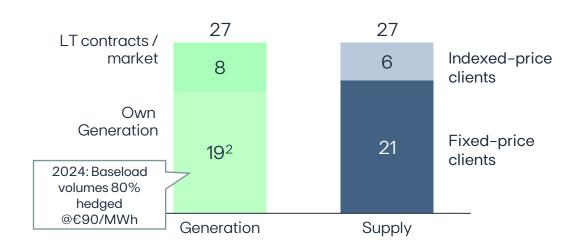
Strong performance reflecting the increase in decarbonized generation through capacity growth, resilient Networks and strong efficiency efforts at Opex level



# Integrated business Iberia continues to be a key pillar of EDP's results, with improved prospects for 2025–26

## Diversified and integrated gen. & supply portfolio mitigating price and volume risk

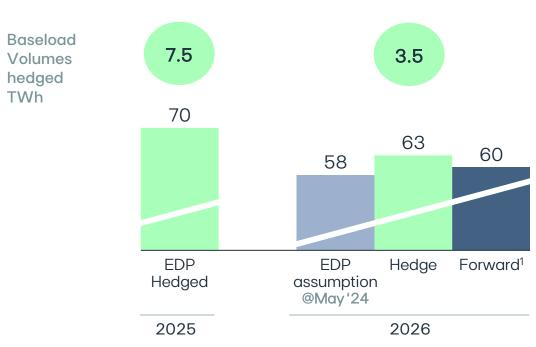
EDP Iberia generation vs supply volumes 2024, TWh



- Own generation volumes covering most of fixed-price clients' volumes
- Strategy to be long on generation to mitigate renewables risk

### Improved outlook for 2025-26

Electricity wholesale price Iberia, €/MWh



Improving prospects for energy management activities in 2025–26 with better returns on flexible generation

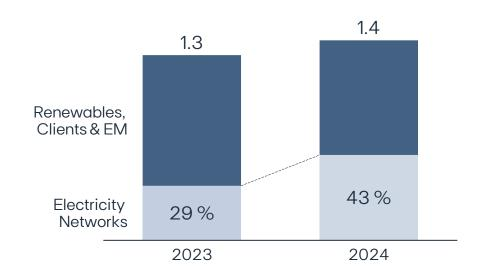
5

<sup>(1)</sup> Source: OMIE, data updated as of 26th February 2025 (2) Including Wind & Solar generation w/o FiT and RINV

# Electricity networks increasing weight in 2024, new regulatory periods in lberia from 2026, with improved returns required to support investment needs

>40% weight of electricity networks on earnings

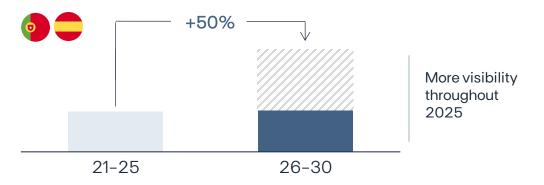
EDP Net Income, € Bn



Positive impact from the acquisition of EDP Brasil free float in 2023 as also RAB/demand growth and efficiency

## Growth of asset base in Iberian electricity networks expected to accelerate post 2025

Avg. capex/year in 2021-2025 vs. current expectations for 2026-30



#### Key investment drivers

- Growing electrification of consumption
- Modernization to face ageing infrastructure (e.g. 45% of Portuguese transformers are >40y old) and digitalization
- Higher renewables generation

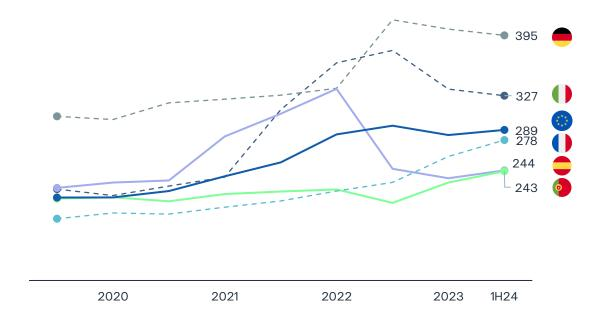
... If adequate returns and investment conditions are met



# lberia holding a privileged position in the electrification transition, with end-user electricity prices among the more affordable in the EU

Portugal and Spain amongst the EU countries with most competitive electricity prices

International comparison of residential electricity historical price evolution, most representative band  $(£/MWh)^1$ 

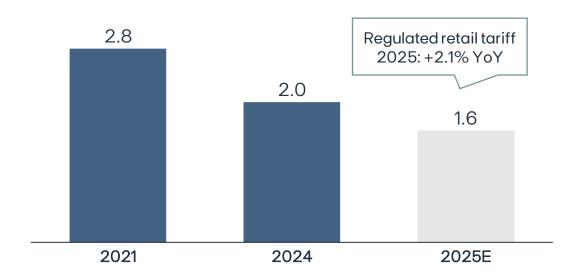


Electricity prices in Portugal and Spain lower than the average of the EU27 (-16%), remaining in a competitive position to attract industrial & data center investment opportunities

## Continuous downward trend for electricity system debt

ity 💡

Electricity system debt (€ Bn)



System debt remains under control expected at €1.6 Bn in 2025

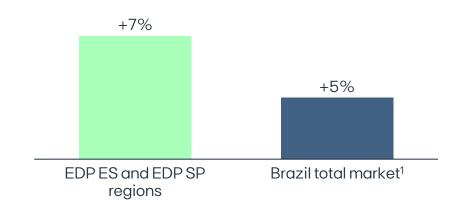


# Brazil: growing electricity demand and successful delivery of EDP Brasil minorities buyout, forex volatility mitigated by local funding policy

#### Positive developments for electricity networks

2024 YoY change in electricity demand in Brazil and in EDP's distributor companies

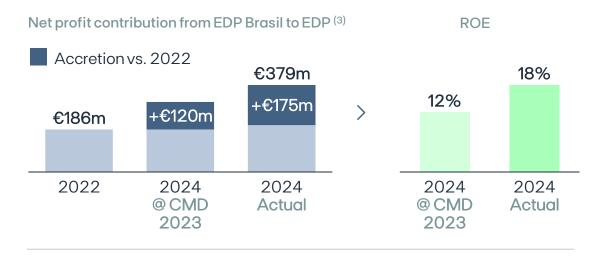




- Distribution concessions 30y extension approved by the regulator: EDP ES contract extended up to 2055
- EDP São Paulo concession: best historical record on quality of service indicator<sup>2</sup>

Asset rotation of 1 transmission line 435 Km, EV @ €0.4 Bn Closing expected in 2Q25

### Significant contribution of EDP BR minorities buyout



### BRL exposure mitigated by funding in local currency







# Wind & Solar: strong market fundamentals in EU and US but requiring a focused low-risk approach during 2025



- > Increasing electricity demand
- Federal Legislation: Projects grandfathered under existing IRA remuneration framework for the next 3 years
- > Import Tariffs: 2025–26 major equipment largely protected
- PPAs: high price levels and strong demand to fulfill growing power consumption



- Strong fundamentals: solid economic growth and increasing demand from decarbonization and data centers
- Supportive EU-level ambition
- (>) Member States to address execution

### EDP's Wind & Solar capacity additions



Keeping a very strong focus on projects profitability and risk profile



# Moderating the pace of short-term investment, focusing on maximizing returns and increasing capital allocation to networks

### Reduction on investment levels expected in 2025-26 supportive of credit ratios



2024

2023



Current

May-24 Update





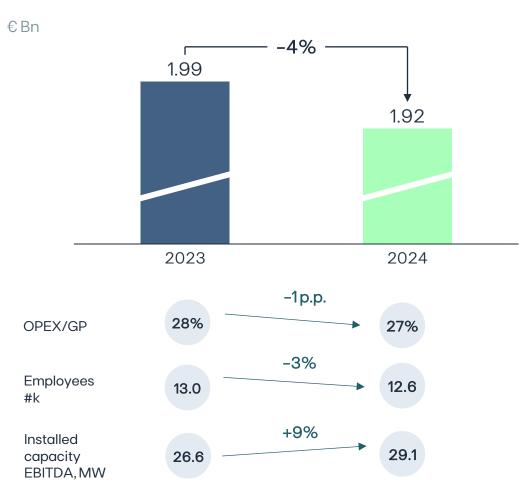




11

# 2024 OPEX decreasing 4% YoY in absolute terms despite growing activity

### Opex recurring<sup>1</sup>



#### Key measures



Ambitious cost cutting program executed in 2024 achieving €140M of savings



Corporate restructuring leading to a simplified decision-making process and additional interregion synergies, adjusted to the growth pace



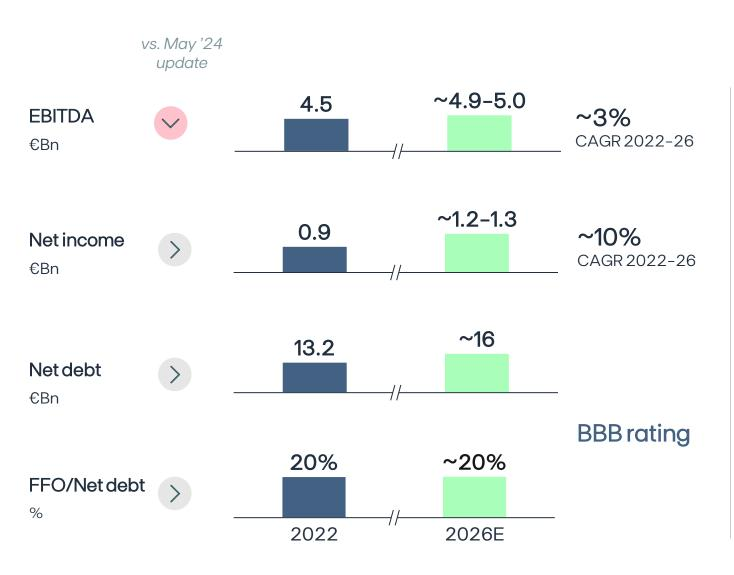
Focus on efficient growth by exiting non-core markets/businesses



Centralized procurement and lean O&M strategies



### 2026 guidance reiterated reflecting the Integrated Utility low risk profile of EDP



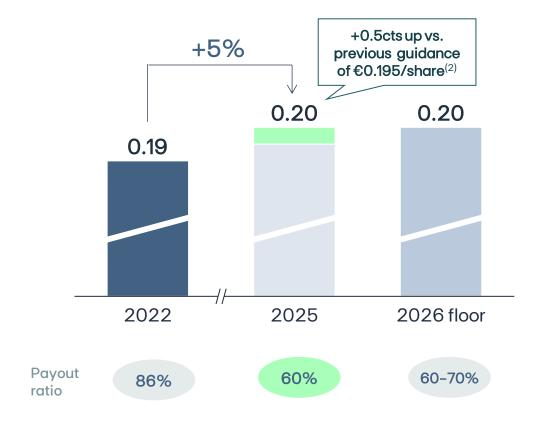
- A Higher integrated margin in Iberia
- > Stable growth in electricity networks
- Lower renewables capacity additions
- ✓ Lower cumulative asset rotation gains in 2025/26
- A Higher efficiency
- Different Net Profit mix: stronger performance of 100% held activities and lower contribution from activities with minorities
- Moderating pace of investment supporting a robust B/S



# Improve shareholder remuneration by anticipating next year's dividend floor to 2025 and implementing a share buyback program

2024 annual dividend proposal up vs. previous guidance: €0.20/share, to be paid in May 2025

Dividend per share €



Share buyback program up to €100m to be executed over the next 3 months

EDP share price market multiples

11.3x 2025 P/E<sup>1</sup> **6.3%** Dividend Yield<sup>2</sup>

- Fully committed with BBB rating: Immaterial impact on FFO/Net Debt (<0.1%) to be more than compensated by CAPEX reduction in 2025–26
- EPS accretive from year 1 (EPS +1%)

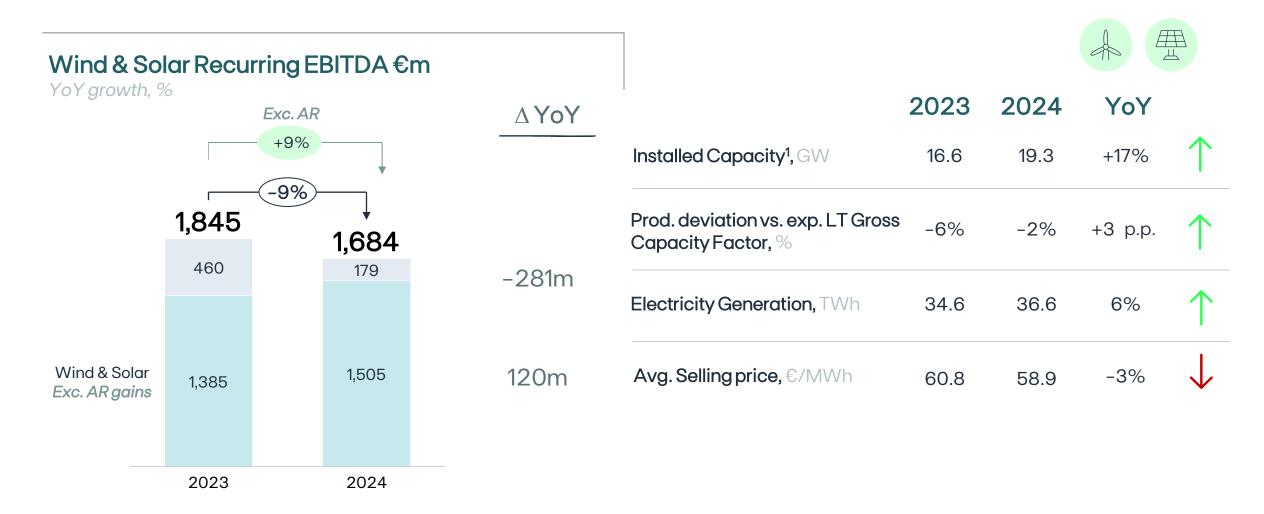


# Recurring EBITDA of €5.0 Bn, -1% YoY, with strong integrated business and resilient electricity networks performance mitigating weaker AR gains at EDPR





# Wind & Solar EBITDA –9% YoY, reflecting lower asset rotation gains in 2024; Excluding AR gains, Wind & Solar EBITDA +9% YoY



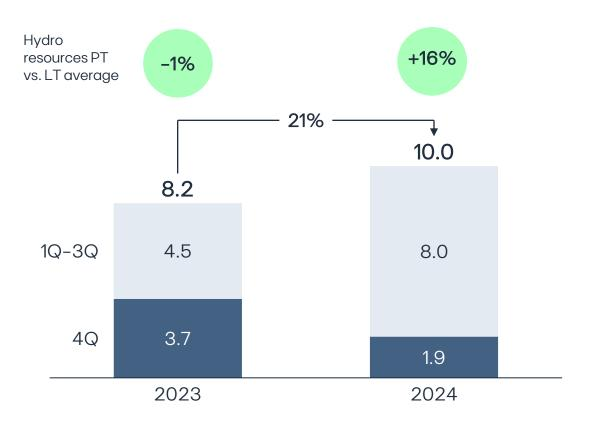


17

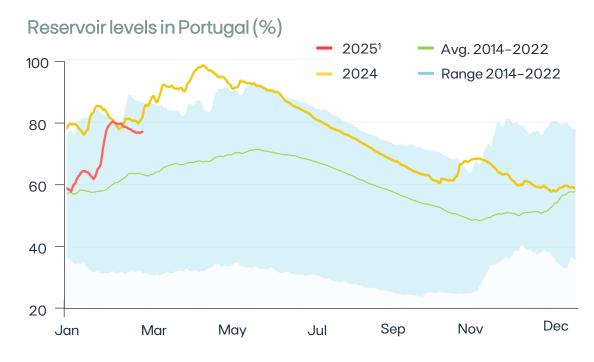
# 2024 marked by hydro resources +16% above average; Good prospects for 1Q25

## Hydro volumes exc. pumping in 2024: +1.8 TWh backed by 16% above average hydro resources

Hydro generation in Iberia net of pumping (TWh)



## Strong start of 2025 with above average hydro resources and reservoirs and higher prices YoY

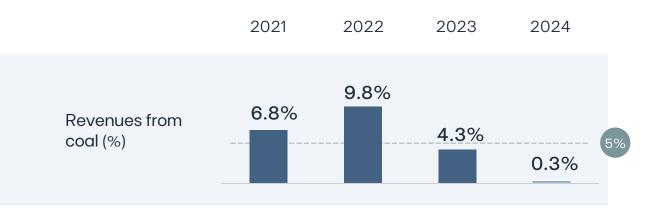


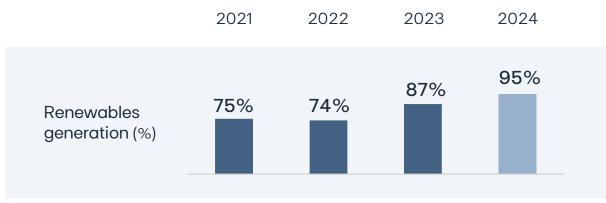
- January and February 2025: hydro resources in Portugal ~15% above average
- Avg. Iberian pool price Jan-Feb 2025 at ~€100/MWh vs. €57/MWh in Jan-Feb 2024

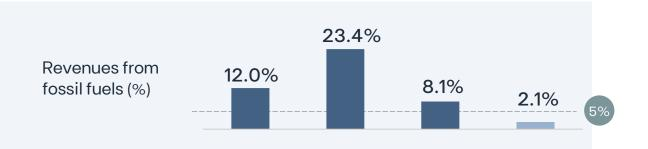
(1) Reservoir levels until 25th February, 2025

# EDP in the front line of energy transition among European integrated utilities with $CO_2$ emissions intensity at 29 g/kWh in 2024: -84% in 3 years

#### Strong track record in the energy transition







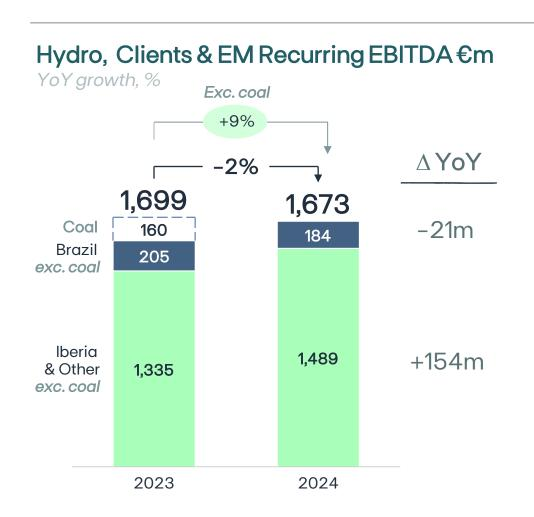


18

Standard threshold for sustainable investment criteria, including France's SRI label and ESMA's guidelines on funds' names using ESG or sustainability-related terms.

# Gen. & Supply EBITDA exc. coal +9% following +2.0 TWh of hydro generation in Iberia YoY, more than offsetting lower energy prices













Iberia •	2023	2024	YoY	
Hydro coefficient in Portugal, avg.=	=1 0.99	1.16	17%	$\uparrow$
Hydro Generation, TWh	9.8	11.8	+20%	$\uparrow$
Pumping generation, TWh	1.6	1.8	+14%	$\uparrow$
Electricity spot price, OMIE €/MW	h 87	63	-28%	$\downarrow$

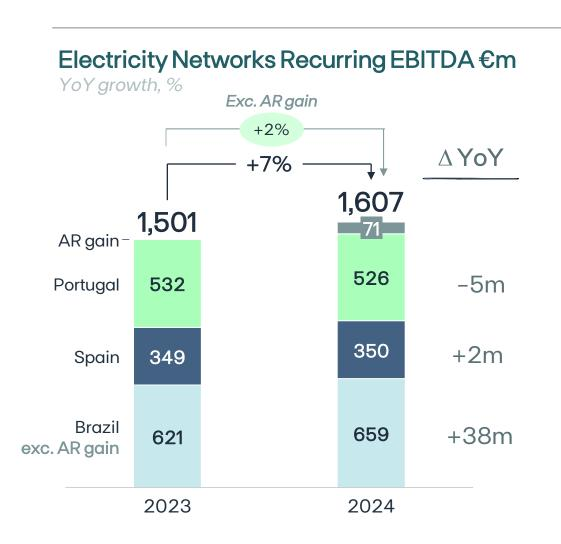
#### 2024

- Hedging price at ~90€/MWh
- Positive impact from lower gas sourcing costs



20

# Electricity Networks EBITDA +7%; Ex-gains EBITDA increased 2% supported by consumption growth and inflation update in Brazil



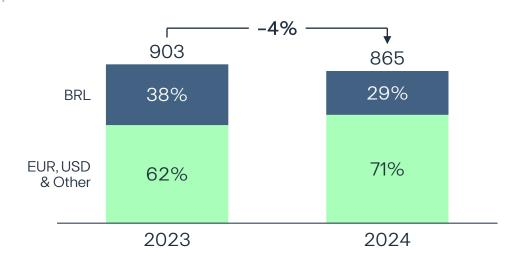
			×
Iberia •	2023	2024	YoY
Return on RAB Portugal, %	5.57%	5.53%	-4 bps
Return on RAB Spain, %	5.58%	5.58%	0 bps ->
Brazil 🔵			
Distribution EBITDA¹, €m	437	486	+11%
Transmission EBITDA underlying,	€m 184	173	-6%
Electricity distributed (TWh)	28	30	7%

# Financial Costs decreasing YoY, supported by lower cost of BRL denominated debt



#### Net Financial Costs<sup>1</sup>

€m









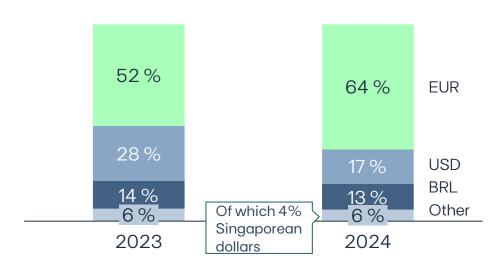
Avg. Cost of Debt exc. Brazil





#### Avg. nominal debt by currency

%



Further decrease in USD debt and higher EUR weight as part of the strategy to reduce USD debt weight

#### **Recent financing**

€750m issuance in Jan. 2025, final maturity date in Jul. 2031@3.5% coupon



## Stable net debt and sound financial ratios: Net Debt/EBITDA at 3.5x and FFO/Net Debt at 21.5%

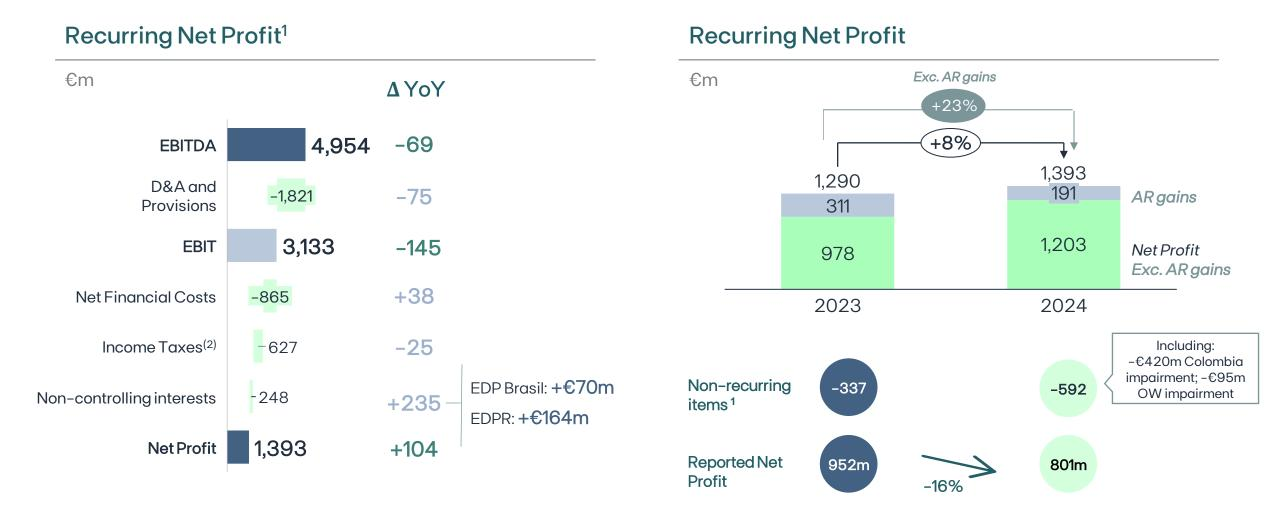


<sup>(1)</sup> Net of regulatory receivables; net debt excluding 50% of hybrid bond issues (including interest); Based on trailing 12 months recurring EBITDA and net debt excluding 50% of hybrid bond issue (including interest); Includes operating leases (IFRS-16);

(2) FFO/ND formula consistent with rating agencies methodologies, considering EDP definition of EBITDA Recurring



### Recurring Net Profit +8% YoY backed by strong performance in integrated business/networks and EDP Brasil full ownership post June 2023



<sup>(1)</sup> Adjustments and non-recurring items impact at net profit level - In 2024; -€592m, associated with the following one-offs: Colombia impairment (-€420m), OW impairment (-€105m), other impairments at EDPR level (-€6m), CEM gain (+€1m) and others(-€20m), liability management (-€13m), other impairments at EDP level (-€6m), CEM gain (+€1m) and others(-€22m), In 2023: -€337m, including: Iberian conventional generation impairments and gains (-€32m), EDPR impairments (-€130m), Pecém impairment and loss (-€132m), other impairments at EDP (-€24m), other one-offs at EDPR (-€16m) and other at financial results level (-€4m) (2) Includes CESE



### Closing remarks



- Solid 2024 results: +8% net income growth YoY supported by 100% held activities, namely integrated generation & supply Iberia and electricity networks and enhanced by improved financial results and positive minorities impact post EDP Brasil minorities buyout.
- Integrated business Iberia as a key pillar of EDP's results, with improved prospects for 2025–26: integrated business model with a diverse generation mix and clients portfolio allowing the efficient management of price and volume risk.
- Brazil continues to present strong growth potential: electricity demand on EDP regions increasing 7% YoY. Minorities buyback over performing vs. initial expectations and BRL exposure mitigated by funding in local currency.
- Moderating the pace of investment with 2025-26 annual investment reduced by 22% vs. previous plan. ~2 GW capacity additions expected for 2025 and ~1.5 GW for 2026, maintaining strict risk/return criteria.
- Focus on efficiency as a key competitive advantage, with measures in place decreasing OPEX -4% year on year in 2024.
- **2026 guidance reiterated** reflecting the Integrated Utility low risk profile of EDP and the value of portfolio diversification.
- Improve shareholder remuneration through an increase of annual dividend to €0.20/share<sup>(1)</sup> to be paid in 2025, share buyback program of up to €100m to be executed over the next 3 months.



A&Q

### EDP's ESG 2024 Performance



		2024	2023	YoY
Environment	Renewables generation (%) Scope 1 and 2 emissions intensity (gCO <sub>2</sub> /kWh) Capex aligned with EU taxonomy (%)	95 29 93	87 81 96	+8 p.p. -64% -3 p.p.
	Total recovered waste (%) Clients with electric mobility solutions (#)	87 178,043	96 106,991	-9 p.p. +66%
Social	Female employees (%) Employees with training (%) Accident frequency rate (Fr) Global investment in communities, cumulative (€m)¹	29 100 1.72 117	29 100 2.07 89	+0.1p.p. - -17% +28
Governance	Female board members (%) <sup>2</sup> Independent board members (%) <sup>2</sup> ESG & equity linked compensation for Top Management <sup>3</sup> Cybersecurity (bitsight rating)	37.5 56 810	37.5 56 ✓ 810	- - -

------

### **IR Contacts**

E-mail: ir@edp.com

Phone +351 210 012 834

Site: www.edp.com